ACOUSTIC CONTROL SYSTEMS

Ultrasonic piezoelectric transducer S3567 2.5A0D10CL DATA SHEET

Main technical specifications

Transducer type:
Nominal frequency:
Nominal echo pulse duration:
Nominal relative band width:
Nominal sensitivity:
Piezoelement diameter:
Nominal echo pulse delay in protector:
Nominal piezoelement capacity:
Connector type:
Operation temperature range:
Dimensions:
Weight:

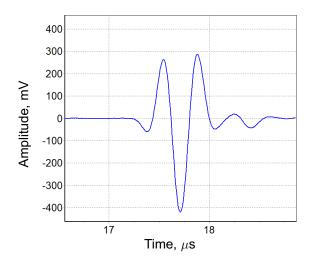
Contact straight beam single 2.5 MHz 1.1 μ s 95 % -60 dB 10 mm 0.15 μ s 1300 \pm 100 pF LEMO 00.250 from -20 to +50 °C 24×19×16 mm 26 g



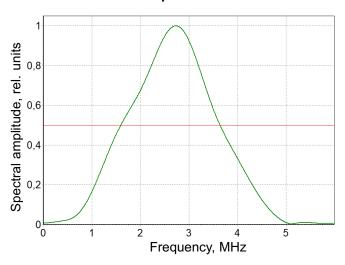
Measurement conditions and used equipment

Excitation:	Rectangular pulse with amplitude 20 V and duration 200 ns , equal to half-period of nominal frequency oscillations.
Reciever:	Amplifier with 0.01-15 MHz bandwidth and 400 Ω input impedance. Effective noise level, normalized to the amplifier input level, is less than 20 μ V.
Damping resistor:	100 Ω (connected in parallel to the transducer).
Cable:	Single LEMO-LEMO with wave resistance 50 Ω and 1.2 m length.
Calibration block:	Calibration block CB002-2 from a set of ultrasonic samples of thickness and ultrasonic wave velocity, SN004. Calibration certificate 0930220 of 17.02.2020. Longitudinal wave velocity 5918 m/s, thickness 50 mm (dimensions $230 \times 120 \times 50$ mm).

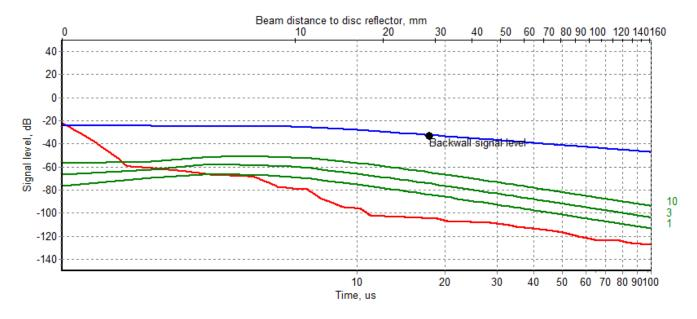
Measurement results



Backwall echo pulse for 50 mm thickness and its spectrum



Reverberation-noise characteristics (RNC) of the tranducer without acoustic load and DGS diagram for flat bottomed reflectors with area 1, 3 and 10 mm²



The level of 0 dB corresponds to the amplitude of the transducer excitation pulse.

Calculated parameters and acceptance results

Parameter		Tolerance	Result
Work frequency (Mean of border spectrum frequencies), MHz		2 – 3	+
Echo pulse duration (at -20 dB level from maximum) , μ s		<= 1.1	+
Relative spectrum bandwidth (at -6 dB level) , %		70 – 120	+
Sensitivity (bottom echo pulse and excitation pulse amplitudes' ratio), dB		>= -60	+
Sensitivity margin above the RNC in the time interval 2 - 50 μs according to ADD for reflector area of 1 mm², dB		>= 47	+
Echo pulse amplitude, mV		_	
Delay, µs		_	
Spectrum maximum frequency, MHz		_	
Lower spectrum frequency (at -6 dB level) , MHz		_	
Upper spectrum frequency (at -6 dB level) , MHz		_	
Spectrum bandwidth (at -6 dB level), MHz		_	
Amplitude of the first maximum of the 1st lobe of aouto-correlation function(ACF)		-	
Time position of the maximum of the 1st lobe of ACF, μ s		—	